# District 26 AREA & Division Speech Contests



Procedures for:
How to Conduct
Area & Division
Hybrid Speech
Contests

The District 26 District Council voted to hold its 2024 Speech Contests in a hybrid format

for each level of the contests [i.e., Area, Division, District]. The format selected for a level must apply to all contests that take place at that level. The Evaluation and the International Speech Contests will be conducted in Spring 2024.

#### **Division & Area Contest Schedule**

Club Contests: complete by January 31, 2024 (in-person, hybrid, or online)

Area Contests: February 1-29 (hybrid)

Division Contests: March 1-31 (hybrid)

District Finals: Date TBD (hybrid)

Each club in good standing (i.e., a minimum of 8 paid members) is permitted to choose its contestants for each Area speech contest by whatever means the club desires. If a contest is held, it must comply with the rules in the <a href="2023-2024 Speech Contest rulebook">2023-2024 Speech Contest rulebook</a>, and the contest result is final. Or, the club may choose to select members to compete in the area contests. Clubs may send only one (1) contestant to each Area contest. Each Area may only send one (1) contestant to the Division Contest.

Online and Hybrid contests are an exception to General Rules for all Toastmasters Speech Contests, 2. Eligibility, C, 11, which states, "Each contestant must be physically present to compete beyond the club level. Participation by audio, video, or other remote technology is not permitted beyond the club level." Other than this exception, the Speech Contest Rulebook must be followed, as far as it is applicable. All contestants and contest officials must be present in real-time for the contest. Online contestants must use a webcam and microphone to ensure they are visible and audible while delivering their speech.

#### **Area Director**

A. **Preparation** [Schedule Contests, Communicate date to clubs, Appoint Contest Chair], Appoint Audio Visual Tech for on-site coordination]

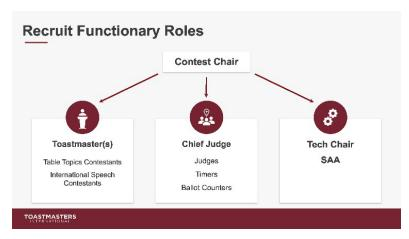
In conjunction with your Division Director, Reserve a facility for your on-site Contests – When choosing a location, be mindful of the need to reserve two separate rooms or a holding area away from the main room. The main room for the contest with the audience and a separate room for sequestering the Evaluation Contestants and the Sergeant-at-Arms, ideally with tables or desks to write their notes. The second room can also serve as the on-site ballot counting room. Email the Program Quality Director of your date, time, location, and Zoom link to be placed on the D26 calendar [JGablepqd@d26leaders.org]

- I. Contact your Division Director to schedule your Contest date and set up the registration form, using the Division's Zoom Account. Instructions have been provided to Division Directors and is included below.]
- II. Ask Division Director to also schedule, two (2) days before the contest, an online Briefing Session for contestants and judging team.
- III. Communicate date to clubs
  - A. Notify all of your club Presidents and VPEs of the date for your Area contests. Have them send their contest forms to you. As a courtesy, include in your email the links to the forms that you will need from each club.
    - 1. <u>Notification of Contest Winner</u> form for each contest [whether a contest is held, or a contestant is appointed.]

- 2. Completed Speech Contestant Profile
- 3. Complete and sign <u>Speaker's Certification of Eligibility and Originality</u> [digital signature is acceptable]
- 4. Ask one of the club Presidents and VPEs to serve as contest chair or take on the role yourself. [Pathways credit is available]

#### **Contest Chair – organizes the contests**

- a. Once appointed, the Contest chair will then select a Zoom Master, 3 sergeants-at-arms [
   2 onsite and 1 online; ] two Contest Toastmasters 1 for Evaluation and 1 for the
   International Speech Contest, and an experienced member to serve as the Chief Judge.
- b. Track planning details in a spreadsheet
  - i. Contestants, their speech titles; contest officials, contact info
  - ii. Tasks and action items, timeline, status, responsible person
  - iii. Conduct regular planning meetings
  - iv. Give the Contestant Profile sheets to the Contest Toastmaster for each contest.
  - v. Give the Speaker's Certification of Eligibility and Originality form to the Chief Judge.



## **Chief Judge**

- B. Your Contest's Chief Judge will select voting judges, a tiebreaking judge, ballot counters, and timers.
  - 1. **Area contests** 5 voting judges, 1 tiebreaking judge, 2 counters, and 2 timers.
  - 2. Recommend recruiting extra judges to have as a backup, especially for online in case of technical difficulties.
- C. Area Directors or the Contest Chair will need to verify that Contestants meet the Eligibility to compete.

Updated November 2023 2 | Page

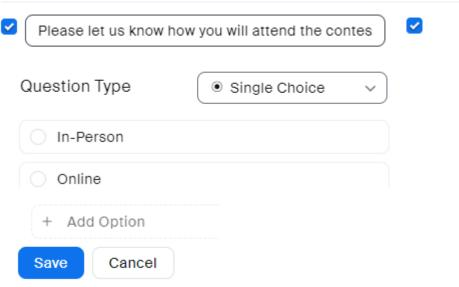
- For the International Speech Contest: Contestants must have earned certificates of completion in Levels 1 and 2 of any paths in the Toastmasters Pathways learning experience or earned a Distinguished Toastmaster award.
- 2. However, a charter member of a club chartered less than one (1) year before the club contest is permitted to compete without having completed this requirement. The club must have officially chartered before the Area contest. To verify, all area contestants' eligibility, Use the Eligibility Assistant <a href="https://www.Contest">https://www.Contest</a>
  Toastmasters.org/leadership-central/eligibility-assistant
  - i. Must have the contestant's last name and the membership number to use this tool
- IV. You will want to allow or enable attendees to pre-register in order for the chief judge to see which club members are in attendance to be able to select voting judges.
- V. The Division Director will set up set-up these Custom Questions on the registration form:

REGISTRATION DETAIL PAGE ALLOWS YOU TO Create a form with Custom Questions:

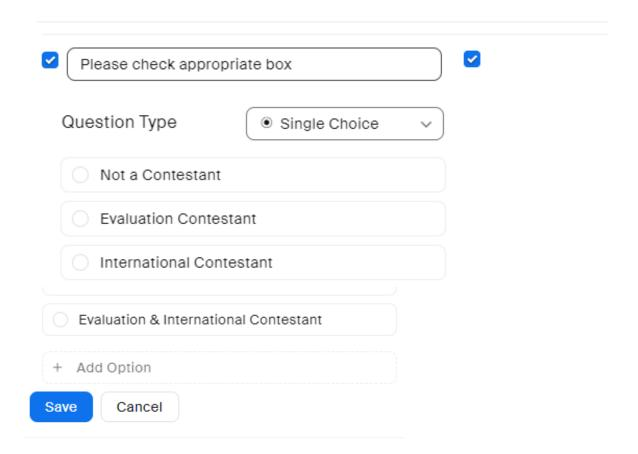
Registration				
Registration	Questions			
First Name and Email Address required.				
Enabled Fields (5)		Required (5)		
Questions & Comments				
Please let us know how you will attend th >			•	ŵ
✓ Please check appropriate box >			•	Ŵ
Check appro	priate box for Contest Staff >			ŵ

#### District 26 Speech Contests Planning Procedures for 2024– Area Directors

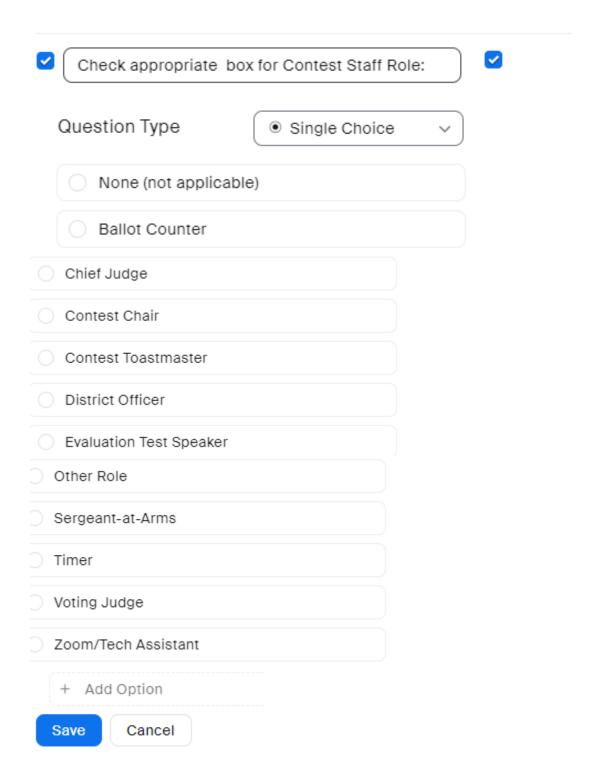
First Question is a single choice:



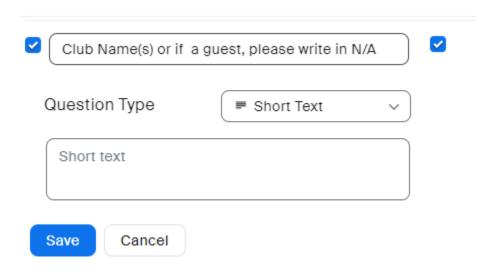
2<sup>nd</sup> Question on Registration form is a single choice:



### 3<sup>rd</sup> Question on Registration is a single Choice



4<sup>th</sup> Question on Registration is short text:



- B. Briefings [Contestants, Judges, Ballot Counters, Timers] will take place online 2 days before the contest even though the contest is a Hybrid event. See the separate document for contestant briefing which includes the procedure to draw for speaking order. [Use www.wheelofnames.com]
- I. Have contest chair send an email and the Zoom link to the 1<sup>st</sup> and 2<sup>nd</sup> place club contestants and to each Contest Toastmaster for the contestant's briefing session. The Chief Judge and the primary timer are also invited for the contestants' briefing
  - a. Ask contestants to check in 10 to 15 minutes before the judging team arrives
- II. Have the chief judge send an email and the Zoom link to the judging team to invite them to attend the briefing.
  - a. Ask the judging team to arrive 15 minutes after the contestants.
- III. If you've selected a Contest Toastmaster for each contest, you or each Contest Toastmaster may conduct the briefing for contestants or you may do it jointly.
  - a. Place all Evaluation and International contestants in the contestants' Breakout Room.
- IV. See separate document for Chief Judge's briefing for Judges, Ballot Counters, and Timers

# C. Contest Day!!! – See Script for

Evaluation Contest which outlines the procedure for the "event flow" & International Speech Contests. [The Evaluation Contest will take place first at all

**levels.**] Contestants and online judges attending online are to arrive early – Contestants – 30 minutes and judges 15 minutes before is sufficient.

- 1. Contest Chair, Chief Judge, Ballot Counters and Timers are encouraged to attend in person. One Timer should bring a laptop to show the timing colors on Zoom. Contestants and all Judges can choose to be onsite or online. This can be determined during the Briefing.
- **2.** The Division Director or Area Director starts the meeting and makes the Zoom Master the Host. The Zoom Master then Opens the meeting at least 45 minutes in advance to allow for early sign-in by the online contestants and judges and the sergeant-at- arms.
- a. Zoom Master could be SAA or other designee but should be someone familiar with the platform.
- b. Area and Division Contests are not recorded.
- c. The Zoom Master should be capable of creating and assigning specific attendees to specific breakout rooms
- d. The Zoom Master/Host ensures that all audience members remain on mute and stop audio and chat for the duration of the contest(s)
- e. Backup Zoom Master may watch for those who may unmute themselves.
- 3. Zoom Master and Assistant helps with renaming contestants who choose to compete online and monitors any online judges in helping them remain anonymous.
- a. Contestants should rename as: contest, speaking order and name [Example: as the third contestant for Evaluation, Kennedy Jones will rename herself as: E3 Kennedy Jones]
- b. Judges must remain anonymous, but can rename themselves with the number assigned by the chief judge.

nsure judges are aware their webcams need to remain off during the entire contest in order to maintain anonymity. Their photos are not to be shown, nor any other icon.

- 4. Ask audience members to sign in at least 5-10 minutes early. They will be moved to the main contest room.
- C. Zoom Master will Provide guidance at the beginning of the contest to the audience on how the platform is used. [See contest flow on Evaluation Script]
  - a. Tell online audience members that they must keep their webcams turned off and microphones muted at all times
- D. Online Speech Contest Statement (read by Contest Chair or Area Director) at the start of the meeting and screen shared by the Zoom Master

By attending this remote and hybrid Area speech contest, you agree to the privacy policy of Toastmasters International as well as the unassociated remote hosting service. Some of your personal information, such as name, image, and any shared messages may be shared with other meeting participants and will be recorded by Toastmasters International who may use the recording in the future as it sees fit. Your attendance hereby discharges Toastmasters International from all claims, demands, rights, promises, damages, and liabilities arising out of or in connection with the use or distribution of said video recordings, including but not limited to any claims for invasion of privacy, appropriation of likeness or defamation.

- E. Both the Evaluation & International Toastmaster Scripts will be available on the D26 website and in this packet.
  - a. Reminder: if there is an Evaluation contestant who is also competing in the International speech contest, the interview for this member will take place after the International Speech Contest.
- F. Protests about speeches may only be made by the Contestants or voting Judges and must be presented to both the Contest Chair and the Chief Judge before the winners are announced.
  - a. Judges and Contestants will send to the Contest Chair and to the Chief Judge a text message to the phone numbers provided during the briefing.
- G. Each online judge should be ready to submit their Official Judge's Guide and ballot digitally via the agreed upon communication method, which could be
  - a. Complete the entire ballot, then screenshot and crop the bottom section of the ballot and only send the screenshot.
  - b. Complete the bottom section of the ballot and leave the scoring section blank and submit the entire file.
- H. Either way, judges should keep in mind that the scores they gave each contestant should not be submitted.
- I. Ensure that each submitted ballot includes the judge's signature.
  - a. Online judges may use a digital signature on a fillable version of the ballot.
  - b. They may use a stylus on their device to sign the ballot.
  - c. They may sign the form and then email a legible photo of the signed form.
  - d. They may take a photo of their signature and enter it on the ballot
- J. What to do when there is a technology failure or interruption during the speaker's presentation?
  - a. The chief judge must decide ahead of the contest how long the contest will be paused in the event of a technical issue. Consider what may be a "reasonable amount of time," ' both for the contestant to attempt reconnection and for the audience to wait in silence.
     A good starting place is 5 minutes, but your chief judge may select more or less time.

- b. If a contestant loses connection during the contest but is able to regain connection, they should pick up their speech at the point where they left off. The contest chair can indicate the last word or sentence that was heard so they know where they lost connection.
- c. If a contest official loses connection and you have a backup official to take their place, confirm the process for communicating with the backup official that they are needed.
- d. An alternative means of reaching the contest chair/chief judge in the event of a technology failure, should be established.

#### K. Complete Technology Failure that Impacts the Entire Contest

- a. The Online Contest Exception from Toastmasters International indicates that an alternative method of communication should be identified should the online platform become completely unavailable to *all users*.
- b. The Chief Judge may determine if it is best to reschedule and reconvene should a complete failure of technology occur.
- c. The District 26 **FreeConferenceCall.com** number, as follows, is the alternative method of communication:
- d. Free Conference Call # 425-436-6338, Access Code # 886291. This alternative shall allow contest officials to communicate with the chief judge and contestants to communicate with the contest chair.

# 1st Place Area Winners will receive a trophy

2<sup>nd</sup> & 3<sup>rd</sup> Place finishers will receive certificates mailed or emailed to them.

All contestants will receive a Certificate of Participation—in person or by email.

Email certificates of appreciation to the judging team.

Contest Chair—After the contest, please get all of the Eligibility forms back from the chief judge. You or the chief judge must prepare the Notification of Winner form for each contest. Then email the Notification along with the 1<sup>st</sup>, 2<sup>nd</sup> and 3<sup>rd</sup> place winners' Contestant Profiles and Eligibility Forms to the appropriate Division Director.